# Talma 7242 Acrylic Drop-in Bathtub

# **Model number:**

106169

**Dimensions:** 71.75" x 41.125" x 21.25"

**Installation:** Drop-in

Material: Acrylic

### Standard Features:

- Oval shape bathtub
- Drop-in installation
- Integrated armrest and textured floor
- End drain

### Product characteristics:

- Made in North America
- Elegant Design
- Integrated Armrest

#### Systems:

Whirlpool

Combined Whirlpool/Aeroeffect

Aeroeffect

### Warranty:

25 Years

### **Standard Colors:**

White (001)

Bone (004)

Biscuit (007)

### Certifications





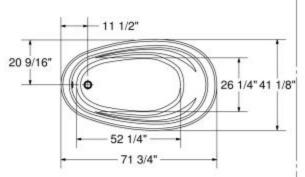
ne or more of the following certifications:

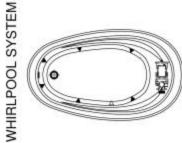
# Talma 7242 Acrylic Drop-in Bathtub

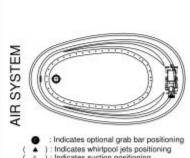
# **Model number:**

106169

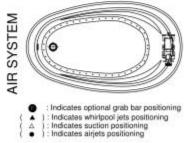
**Dimensions:** 71.75" x 41.125" x 21.25" **Installation:** Drop-in Material: Acrylic







19 1/8"



### **Dimensions**

71 3/4 x 41 1/4 x 21 1/4 ln. (1822 x 1045 x 540 mm)

### **Water Capacity**

73 gallons - 277 liters

## Weight

119 lbs - 53.97 kg

### **Bathing Well**

54 1/4 ln. x 28 3/4 ln. (1375 mm x 732 mm)

### **Deep Sump Height**

19.25 In. - 489 mm

#### **Deck Width**

4.125 In. - 105 mm

### **Drain location:**

End

All dimensions are approximate. Structure measurement must be verified against the unit to ensure proper fit.

21 1/4"

17"

Overflow

Project:	
Contractor:	
Representative:	
Date:	
Tel:	
Notes:	